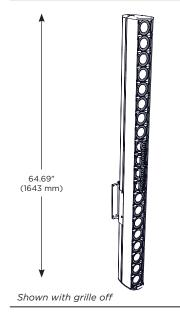
DATA SHEET DESONO E Series

biamp.

ENT220

TWO-WAY, COMPACT COLUMN POINT SOURCE LOUDSPEAKER



APPLICATIONS

Houses of worship · Bars and restaurants · Conference rooms · Court rooms · Auditoria · Theaters · Museums · Airports · Stadium concourses · Gymnasiums, athletic facilities · Multipurpose outdoor and indoor venues

DESCRIPTION

Available in four sizes, the Desono[™] ENT200 models have been expertly engineered to serve the wide range of applications routinely encountered by professional sound contractors. Possessing advanced features, highly-focused dispersion patterns, weather-resistant construction, and most importantly sonic excellence, ENT200 columns make installations not only fast and simple, but as functionally effective as possible.

The ENT220 is an all-weather, column line array loudspeaker housed in an attractive, heavy duty extruded PVC enclosure. The largest member of the ENT200 columns, the ENT220 provides exceptional directivity control in the vertical axis to tame extremely difficult acoustic environments. The ENT220 employs twenty high-power LF cone drivers and four CRE (Compact Ribbon Emulator) HF tweeter arrays in a single-amped configuration that employs a 5-way frequency shaded crossover.

With enough power to cover medium and large venues, a system of well-placed ENT220 columns is capable of providing intelligibility and superb musical reproduction, while barely being visible. Noisy environments, excessive reverberation, and other sub-optimal acoustical conditions are handled effortlessly by the ENT220. Houses of worship, music venues and corporate AV presentations will benefit from the high performance and versatility of the ENT220.

FEATURES

- Advanced passive crossover technology and dynamic protection circuitry
- Compact Ribbon Emulator high frequency technology for narrow, well-behaved directivity control
- All-weather construction for indoor/outdoor use
- Simple installation using the included pan-tilt mounting bracket
- Selectable low impedance or 70V/100V operation

TECHNICAL SPECIFICATIONS¹

Operating Mode	Passive		
Operating Environment	Indoor or outdoor		
Operating Range ²	80 Hz to 22 kHz		
Nominal Beamwidth (H x V)	140° x 15°		
Transducers	LF 20 x 80mm long excursion mylar driverHF 4 x 3-element Compact Ribbon Emulator		
Continuous Power Handling ³ @ Nominal Impedance	Passive	63V	500W @ 8Ω (2000W peak)
Autoformer	70V 120W 60W 30W 15W 7.5W	100V 120W 60W 30W 15W	
Nominal Sensitivity ⁴	Passive	@ 1W 99dB	@ 2.83V 99 dB
Nominal Maximum SPL⁵ (Whole Space)	Passive	Peak 132 dB	Continuous 126 dB
Equalized Sensitivity ⁶	System	@ 1W 99 dB	@ 2.83V 99 dB
Equalized Maximum SPL ⁷	System	Peak 132 dB	Continuous 126 dB
Required Accessories	External High Pass Filter - 80 Hz, 24 dB /octave Digital Signal Processor		
Recommended Amplifiers	Passive 500W - 1000W @ 8Ω (63V - 89V)		

PHYSICAL

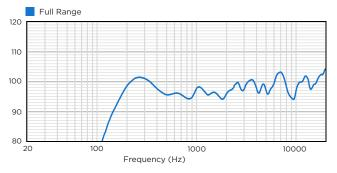
Input Connection	NL4-type connector for low impedance operation, and 8-position terminal strip for low impedance or constant voltage operation	
Mounting Points	Small pan-tilt mounting bracket included; (up to 10.8° down-tilt, ± 55° panning)	
Environmental	IP54 per IEC 60529, designed in accordance with MIL-STD-810G Included ABS plastic rain cover with integrated cable inlet and 1″ (25.4mm) knockout for conduit ingress	
Dimensions H x W x D	64.69" x 4.63" x 7.48" (1643 mm x 118 mm x 190 mm)	
Weight	41 lbs (18 kg)	
Finish	Refer to the Technical Drawing (page 3)	
OPTIONS		
Accessories	E200-UMK universal mounting kit E200-SAK stand adapter kit	

Biamp strives to improve its products on a continual basis. Specifications are therefore subject to change without notice.

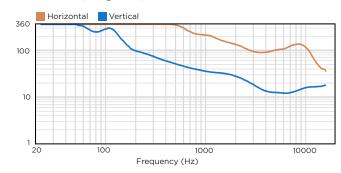
DESONO E Series

ENT220 TWO-WAY, COMPACT COLUMN POINT SOURCE LOUDSPEAKER

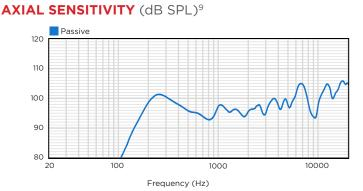
AXIAL PROCESSED RESPONSE (dB)8

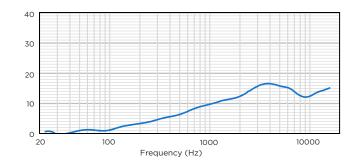


BEAMWIDTH (Degrees)¹¹

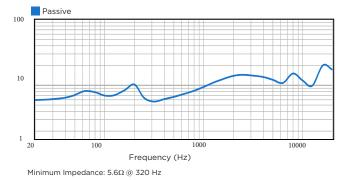


DIRECTIVITY INDEX (dB)¹⁰





IMPEDANCE (Ohms)



ARCHITECTURAL SPECIFICATIONS

The loudspeaker system shall be a two-way, full-range column array system with twenty 80mm long excursion mylar low frequency transducers and four three-element Compact Ribbon Emulator direct-radiating high frequency transducers. The drivers shall be connected to an integral crossover employing 5-way frequency shaded circuitry, and an HF crossover frequency of 5000 Hz, with dynamic driver protection circuitry. There shall be one eight-terminal barrier strip, and an NL4-type connector on a recessed input panel. The system shall be equipped with a 120W high performance autoformer for use in 70.7V or 100V distributed audio systems, with 120W, 60W, 30W, 15W and 7.5W taps available in 70.7V distributed systems (120W, 60W, 30W and 15W taps available in 100V distributed systems). The paintable enclosure shall be constructed of high-gloss PVC. The front of the enclosure shall be fitted with a powder-coated perforated marine-grade aluminum grille backed with foam or fabric. A pan-tilt mounting bracket is included that will allow the system to have a down-tilt of up to 10.8° and a panning angle of $+/-55^\circ$. The system shall have an operating range of 80 Hz to 22 kHz (-10 dB) and a low impedance (8 Ω) input capability of 63V RMS. The sensitivity on-axis at one meter with a power input of 1 watt shall be 99 dB. The nominal dispersion shall be 140° H x 15° V. Dimensions shall be 64.69 inches (1643 mm) high, 4.63 inches (118 mm) wide and 7.48 inches (190 mm) deep, with a loudspeaker weight of 41 lbs (18.6 kg). The loudspeaker system shall be a Desono ENT220.



DESONO E Series

TWO-WAY, COMPACT **ENT220** COLUMN POINT SOURCE LOUDSPEAKER

TECHNICAL DRAWING / DIMENSIONS / FINISH

41 lbs (18.6 kg) loudspeaker and mount

HxWxD

Grille:

64.69" x 4.63" x 7.48" (1643 x 118 x 190 mm) Powder-coated perforated marine-grade aluminum backed with color-matched foam or fabric backing. Black (RAL#9004) or White (RAL#9003)

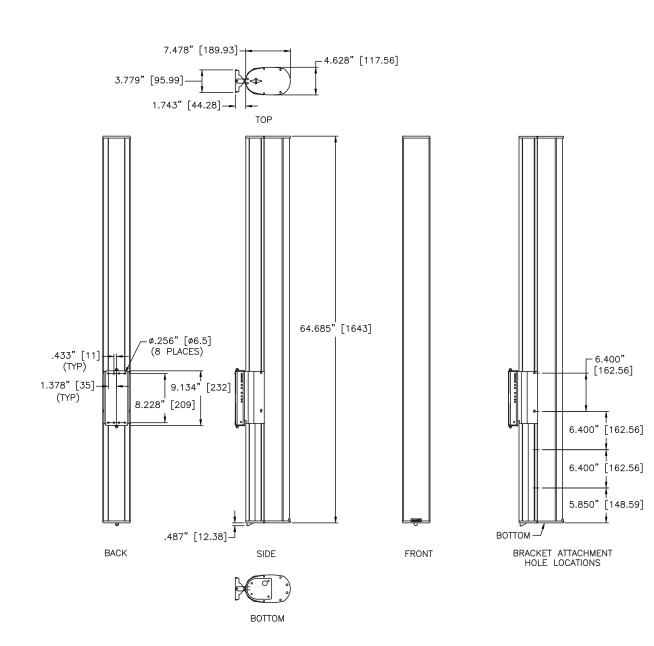
Enclosure / Finish

Black or White high gloss extruded paintable PVC

Shipping Weight

60 lbs (27.2 kg)

Unit Weight

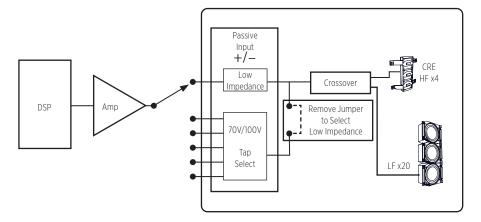


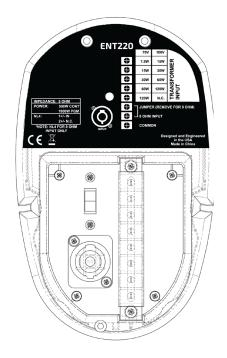
DESONO E Series

ENT220

TWO-WAY, COMPACT COLUMN POINT SOURCE LOUDSPEAKER

CONNECTION DIAGRAMS





Input panel

NOTES

- PERFORMANCE SPECIFICATIONS All measurements are taken indoors using a timewindowed and processed signal to eliminate room effects, approximating an anechoic environment, a distance of 6.0 m. All acoustic specifications are rounded to the nearest whole number. An external DSP using settings provided by Biamp is required to achieve the specified performance; further performance gains can be realized using the FIR loudspeaker optimization presets available in Biamp's Community Amplified Loudspeaker Controllers (ALC SERIES).
- OPERATING RANGE The frequency range in which the on-axis processed response remains within 10dB of the average SPL.
- 3. CONTINUOUS POWER HANDLING Maximum continuous input voltage (and the equivalent power rating, in watts, at the stated nominal impedance) that the system can withstand, without damage, for a period of 2 hours using an EIA-426-B defined spectrum; with recommended signal processing and protection filters.
- 4. NOMINAL SENSITIVITY Averaged SPL over the operating range with an input voltage that would produce 1 watt at the nominal impedance and the averaged SPL over the operating range with a fixed input voltage of 2.83V, respectively; swept sine wave axial measurements with no external processing applied in whole space, except where indicated.

- NOMINAL MAXIMUM SPL Calculated based on nominal / peak power handling, respectively, and nominal sensitivity; exclusive of power compression.
- 6. EQUALIZED SENSITIVITY The respective SPL levels produced when an EIA-426-B signal is applied to the equalized loudspeaker system at a level which produces a total power of 1 watt, in sum, to the loudspeaker subsections and also at a level which produces a total voltage, in sum, of 2.83V to the loudspeaker subsections, respectively; each referenced to a distance of 1 meter.
- 7. EQUALIZED MAXIMUM SPL The SPL produced when an EIA-426-B signal is applied to the equalized loudspeaker system, at a level which drives at least one subsection to its rated continuous input voltage limit, referenced to a distance of 1 meter. The peak SPL represents the 2:1 (6dB) crest factor of the EIA-426-B test signal.
- AXIAL PROCESSED RESPONSE The on-axis variation in acoustic output level with frequency of the complete loudspeaker system with recommended signal processing applied. 1/6 octave Gaussian smoothing applied.
- AXIAL SENSITIVITY The on-axis variation in acoustic output level with frequency for a 1 watt swept sine wave, referenced to 1 meter with no signal processing. 1/6 octave Gaussian smoothing applied.

- 10. DIRECTIVITY INDEX The ratio of the on-axis SPL squared to the mean squared SPL at the same distance for all points within the measurement sphere for each given frequency; expressed in dB. 1/6 octave Gaussian smoothing applied.
- 11. BEAMWIDTH The angle between the -6dB points in the polar response of the loudspeaker when driven in the operating mode which utilizes the largest number of individually amplified pass bands. 1/6 octave Gaussian smoothing applied.

Data presented on this spec sheet represents a selection of the basic performance specifications for the model. These specifications are intended to allow the user to perform a fair, straightforward evaluation and comparison with other loudspeaker spec sheets. For a detailed analysis of this loudspeaker's performance, please download the GLL file and/or the CLF file from our website: biamp.com

CAUTION: Installation of loudspeakers should only be performed by trained and qualified personnel. It is strongly recommended that a licensed and certified professional structural engineer approve the mounting design.

biamp.

x: 9300 S.W. Gemini Drive Beaverton, OR 97008 USA T: +1 503.641.7287 W: www.biamp.com